SUITE

Design by Jordi Vilardell & Meritxell Vidal.



Reference

6040.

Application

Wall Lamps

Installation type

Surface

Description

Suite is a wall lamp that boasts different functions, where matter and light are integrated in a single body. Suite houses a stand as well as LED lighting. Designed by Jordi Vilardell & Meritxell Vidal. Available in two finishes: dark brown and white.

Diffuser

Shiny opal triplex blown-glass diffuser

Materials

Body: Aluminum Diffuser: Polycarbonate Base: Steel

Finish

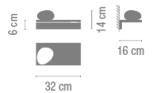


6040-14 Matt dark-brown lacquer (RAL 8019)



6040-93 Matt white lacquer (RAL 9016)

Sketch



Electrical characteristics

vibia@vibia.com www.vibia.com

1 x LED 4,5W 350mA

Total 4.5 W







Led 2700K CRI >80 490 lm 109 lm/W

Fixture: 310 lm 69 lm/W

Driver included: CV - Contant Voltage 350 mA 220-240V 50Hz

Electronic dimming NO DIM

Physical characteristics

1 Box / 0.29 x 0.38 x 0.38 m. / Vol. 0.0211 m^3 / Gross weight 2.4 kg. / Net weight 2.2 kg.

Installation and assembly


Please, see the installation manual

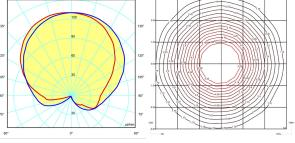
Light distribution

General lighting

Photometric data

Lamp for general lighting that equally distributes the light in all directions.





Certificates







