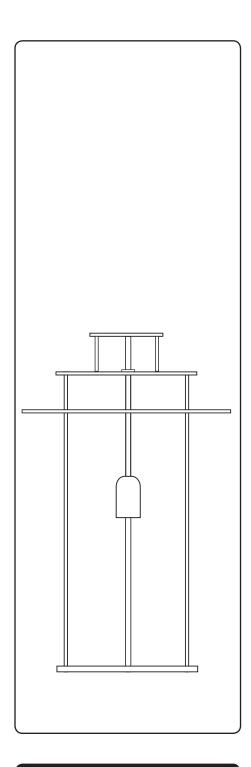
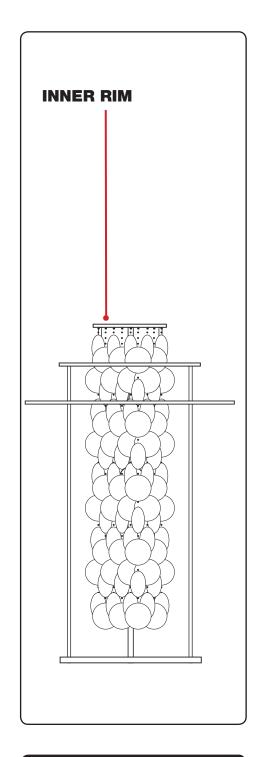
# Fun 1TM Design by VERNER PANTON

Please read thoroughly before assembly







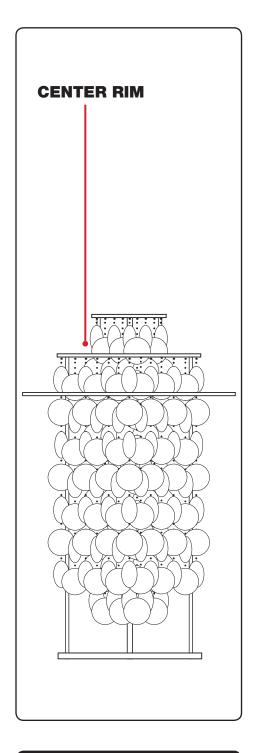
Take out the lamp from the box. Now you are ready to mount the plates.

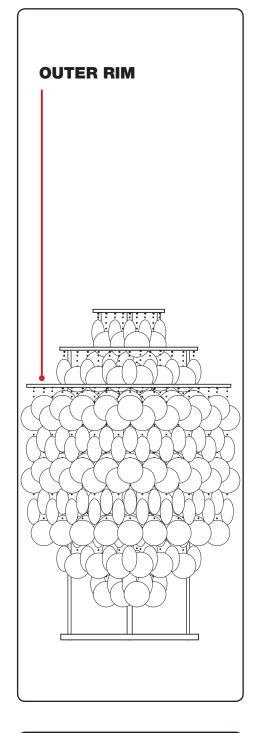
## **INNER RIM**

Mount plates from box with 9-10 pcs. Box is marked "INNER RIM".

Please note:

The chains in the box are not the same length, so it is important that you alternate between the two lengths.





# **CENTER RIM**

Mount plates from box with 7 pcs. Box is marked "CENTER RIM".

## **OUTER RIM**

Mount plates from box with 4-5 pcs. Box is marked "OUTER RIM".

Please note:

The chains in the box are not the same length, so it is important that you alternate between the two lengths.

# DESIGNED IN THE PAST MADE FOR TOMORROW

VERPAN ApS

Egeskovvej 29

8700 Horsens

Denmark

www.verpan.com

info@verpan.com